Specifications LV640S (EU/CIS)

		43	49	55
	Туре	Direc	t LED	Edge LED
DISPLAY	Resolution	1,920 x 1,080 (FHD)		
	Brightness	400cd/m ²		
	Viewing Angle Degree	178° / 178°		
	Response Time	9		
BROADCASTING	Analog	PAL/SECAM		
SYSTEM	Digital	DVB-T2/C/S2		
VIDEO	Picture Engine	XD Engine		
	Real Cinema 24p (3:3 Pull down)			
	Aspect Ratio	• 6 modes (16:9, Original, Full Wide, 4:3, Vertical Zoom, All-Direction Zoom)		
AUDIO	Audio Output / Speaker System	10W + 10W / 2.0 ch		
	Sound Mode	• 6 modes (Standard, Cinema, Clear Voice, Sports, Music, Game)		
	Clear Voice	• (Clear Voice III)		
SMART FEATURES	Smart UX	webOS 3.5, Commercial Smart Home, Web Browser, Pre-loaded YouTube Apps, Magic Remote (Optional)		
	Connectivity	SoftAP, WiFi, ScreenShare (Miracst), DIAL, Bleutooth Sound Sync		
HOSPITALITY FEATURES		Hotel Mode, Lock Mode, Welcome Screen, Insert Image, One Channel Map, External Speaker Out, Content Manager, Group Manager, Crestron Connected® Certification, RTC (Real Time Clock), NTP sync timer		
GENERAL FEATURES	Installation	USB Cloning		
	Management	WOL (Wake on LAN), SNMP (Simple Network Management Protocol), TVLink Tuner, Self Diagnostics, IR Out, Multi IR Code, HDMI-CEC		
	Setting Option	Auto Off/Sleep Timer, Smart Energy Saving, Motion Eye care		
LG SOFTWARE CO	MPATIBILITY		LG Simple Editor, SuperSign™ Link	
INTERFACE	Side	HDMI In, USB (2), CI Slot		
	Rear	RF(2), AV In, Component In (RCA5), Digital Optical Audio Out, HDMI Input (2), RGB In, RS-232C, PC Audio Input (Sharing with Component Audio), Headphone Out, RJ45 (Ethernet), External Speaker, Debug (Service)		
DIMENSION (Unit:mm)	Vesa	200 x 200 300 x 300		
	W x H x D / weight (with stand)	974 x 625 x 220 / 9.3kg	1,107 x 701 x 235 / 11.4kg	1,241 x 775 x 216 / 16.6kg
	W x H x D / weight (Packing)	1,060 x 660 x 152 / 11.3kg	1,193 x 770 x 158 / 13.5kg	1,360 x 835 x 152 / 21.3kg
POWER (Unit : Watts)	Voltage, Hz	100 ~ 240V, 50/60Hz		
	Max	97.0	103.0	132.0
	Typical	75.0	81.5	109.0
	Energy Saving (Min)	47.0	52.0	70.0
	Energy Saving (Med)	33.0	34.0	39.0
	Energy Saving (Max)	18.0	22.0	31.0
	Stand-by		0.3	
ECO	ErP Class	A +		
	On Power Consumption (Watts)	62	69	84
	Luminance Ratio (%)	65		
	Mercury Content (mg)	0		
	Presence of Lead	Yes		
	Average Annual Consumption (kWh)	86	96	117
STANDARD APPROVAL	Safety	CB, CUTR		
	Environment	CE		
	ETC	RoHS, Erp		

Download LG Commercial Display Mobile App





Learn more www.lg.com/b2b



All screen images are simulated. Dimension and weights are approximate.
Design, features and specifications subject to change without notice.
© Copyright 2018 LG Electronics Inc. All Rights Reserved. Pro.Centric, the "LG" logo, XD Engine are registered trademarks or trademarks of LG Electronics Inc. Pro.Idiom is a registered trademark of Zenith Electronics LLC.
All other trademarks or registered trademarks are the property of their respective owners.



Smart TV Signage

LV640S (EU/CIS)

TV Entertainment and Advertisements on One Screen

The LV640S series is a newly launched Smart TV Signage with easier content management possible. The series is especially designed for broadcasting TV programs and delivering advertisements simultaneously via a built-in TV tuner. Furthermore, with its improved content management solutions such as Content Manager, Group Manager, and enricher content via preloaded YouTube App and web browser, users can efficiently and timely deliver messages / promotions.



LV640S

- Built-in Speakers and TV Tuner
- NEW Content Manager
- NEW Group Manager
- NEW Enricher Smart Content
 via Pre-loaded YouTube App and web browser
- NEW Built-in WiFi
- NEW WOL (Wake on LAN) & SNMP

screen size

43", 49", 55"



Embedded Smart Content Management

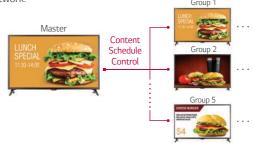
Content Manager

Without extra PC, content can be easily created using embedded templates and can be played according to its schedule managers set.



Group Manager

A Smart TV Signage itself works as a server, so without any extra device, a master TV can distribute content and set data on a selected group within the same network.



Compatible LG SW for Smart TV Signage

The compatible LG SW for Smart TV Signage includes LG Simple Editor, SuperSign™ Link to provide digital media editing, scheduling, distribution and management capabilities.

Simple Editor Editor Software

- Free Version
- Creation with embedded templates (143 templates, 100 stickers)
- Content scheduling and direct distribution via USB
- Content distribution over the network

LG SuperSign[™] Link Monitor and Control

- Licensed Version
- Web-based control
- Support over 3,000 Clients
- Alert via SNMP and email







Smart Connectivity & Experience

Enriched Smart Content

Customers can easily access to various content via pre-loaded YouTube app, web browser as well as live channel.



ScreenShare

Connect a smartphone or a laptop PC to TV via a Wi-Fi Direct connection. The TV will display the device's screen, and users can share their content and memories together.



Easy Management

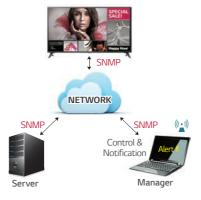
WOL

WOL (Wake on LAN) helps you remotely turn on TVs over the internet. Connect TVs and a PC in the same network, and send Magic Packet program to the MAC addresses of registered TVs. Then, it will wake up the TVs via LAN port.



SNMP

SNMP (Simple Network Management Protocol) ensures convenient network management for SI and business managers.



Built-in WiFi

With built-in WiFi, installation and content distribution have been simplified.



Features

Fail Over (Internal Memory only)

The USB fail over function enables content to be displayed without dead spots when no input signal is available. This feature supports files in JPG format with a maximum file size of 10 MB.



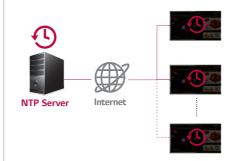
RTC

Save time and improve convenience with RTC (Real Time Clock). When the TV's power is off, time information is stored on the RTC module via an internal memory, and a time sync process can be omitted as the TV turns on.



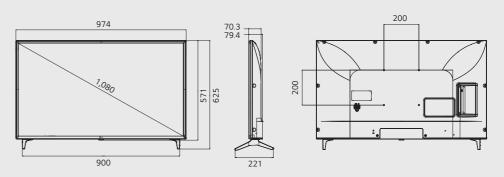
NTP

With NTP (Network Time Protocol), the TV receives real time updates from the network and synchronizes its time accordingly.

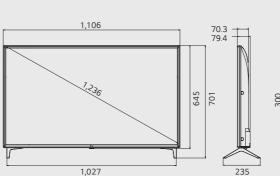


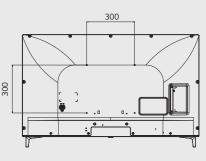
Dimensions (With stand - Units : mm / kg)

43" 974 × 625 × 221 / 9.3

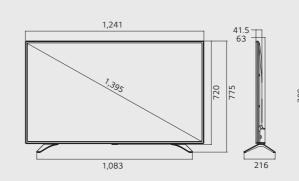


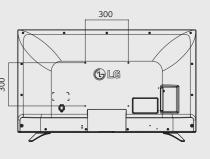
49"1,106 × 701 × 235 /
11.4



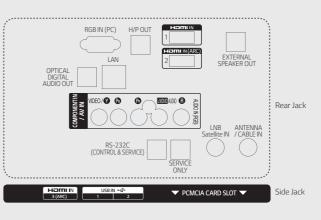


55" 1,240 x 775 x 216 / 16.6





Connectivity



*A dongle connector (for RS232) is not included. Please reach and ask LG sales team this before order.